Aveeno

CLINICAL BENEFITS OF

Colloidal Oatmeal in Pediatric Atopic Dermatitis

Atopic dermatitis is a common, relapsing inflammatory skin disorder with a high prevalence in young children. AD is characterized by genetic abnormalities in the skin barrier via mutations in filaggrin, deficiencies in ceramides and cathelicidins, immunologic disturbances with a shift toward the Th-2 inflammatory pathway, and an elevation in serum immunoglobulin (IgE) levels.¹



Atopic dermatitis affects up to 20% of children worldwide.²



AD incidence and persistence is higher among non-hispanic blacks and hispanics.³



91% of patients experience itching on a daily basis⁴



Estimated AD costs over \$5 billion annually in patient visits, lost productivity and reduced quality of life.⁵

US FDA & Health Canada Approved Recognized Skin Protectant

The clinical benefits of colloidal oatmeal in atopic dermatitis have been demonstrated through extensive research across diverse patient populations and clinical applications. Colloidal oatmeal is the only single skin protectant OTC active ingredient that can claim to temporarily protect and help relieve symptoms of eczema as recognized by the US FDA & Health Canada OTC Monographs. 6-8



Pivotal Study

1% Colloidal Oatmeal cream clinically proven as effective as a prescription barrier cream 10,11

Efficacy and safety of an over-the-counter 1% colloidal oatmeal cream in the management of mild to moderate atopic dermatitis in children: a double-blind, randomized, active-controlled study.¹⁰

Purpose

To evaluate the efficacy and safety of an OTC 1% colloidal oatmeal cream versus a steroid-free prescription barrier cream in a diverse population of children with mild-to-moderate atopic dermatitis (AD).

Design

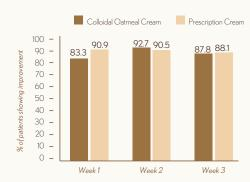


ZX daily

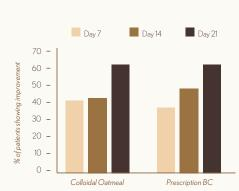
Results

As effective as a prescription barrier cream in improving the signs and symptoms of mild to moderate AD

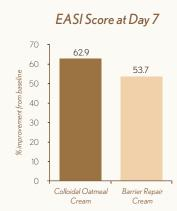
EASI scores comparable at all time points for both treatment groups



% Subjective Itch Improvement



A subset of 49 AA children also saw rapid, significant improvement in eczema symptoms



Improvement in EASI Scores at Week 1





Both treatments were well tolerated with no safety issues.

100% of patients and/or caregivers felt the product was appropriate for children.

70% said they would prefer to buy the study cream over their current therapy





- Yang G, Seok JK, Kang HC, Cho YY, Lee HS, Lee JY. Skin Barrier Abnormalities and Immune Dysfunction in Atopic Dermatitis. Int J Mol Sci. 2020;21(8):2867.
- Published 2020 Apr 20. doi:10.3390/jims21082867
 Odhiambo JA, Williams HC, Clayton TO, Robertson CF, Asher MI; ISAAC Phase Three Study Group. Global variations in prevalence of eczema symptoms in children
- from ISAAC Phase Three. J Allergy Clin Immunol. 2009;124(6):1251-8.e23. doi:10.1016/j.jaci.2009.10.009
 Kim Y, Blomberg M, Rifas-Shiman SL, et al. Racial/Ethnic Differences in Incidence and Persistence of Childhood Atopic Dermatitis. J Invest Dermatol.
- 2019;139(4):827-834. doi:10.1016/j.jid.2018.10.029
 Dawn A, Papoiu AD, Chan YH, Rapp SR, Rassette N, Yosipovitch G. Itch characteristics in atopic dermatitis: results of a web-based questionnaire. Br J Dermatol.
- 2009;160(3):642-644. doi:10.1111/j.1365-2133.2008.08941.x
- Adamson AS. The Economics Burden of Atopic Dermatitis. Adv Exp Med Biol. 2017;1027:79-92. doi:10.1007/978-3-319-64804-0_8
 Fowler J F Jr. Colloidal oatmeal formulations and the treatment of atopic dermatitis. J Drugs Dermatol. 2014;13(10):1180-1185.
 FDA. Skin Protectant Drug Products for Over-the-Counter Human Use; Final Monograph. 68FR33362. June 4, 2003. Available from:
 http://www.fda.gov/downloads/Drugs/DevelopmentApprovalProcess/DevelopmentResources/Over-the-CounterOTCDrugs/StatusofOTCRulemakings/ucm091
- 520.pdf Accessed 8.17.21 Health Canada: Medicated Skin Care Products Monograph: http://webprod.hc-sc.gc.ca/nhpid-bdipsn/atReq.do?atid=skin_pea Data on file. Johnson & Johnson & Consumer Inc.
- Data on tile. Joinson & Joinson Consumer Inc.
 Lisante TA, Nuñez C, Zhang P. Efficacy and safety of an over-the-counter 1% colloidal oatmeal cream in the management of mild to moderate atopic dermatitis children: a double-blind, randomized, active-controlled study. J Dermatolog Treat. 2017;28(7):659-667. doi:10.1080/09546634.2017.1303569
 Nuñez, Chris & Hogan, Daniel & Humphrey, MD & Lisante, Toni Anne & Doshi, Uday. (2013). A Colloidal Oatmeal OTC Cream is as Clinically Effective as a Prescription Barrier Repair Cream for the Management of Mild to Moderate Atopic Dermatitis in African-American Children. Journal of the American Acade Dermatology. 68.10.1016/j.jaad.2012.12.303.https://doi.org/10.1016/j.jaad.2012.12.303 ent of mild to moderate atopic dermatitis in

